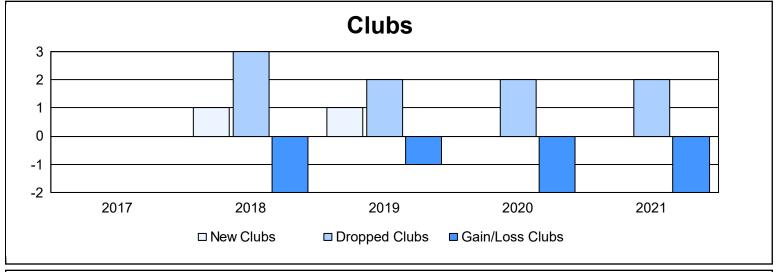
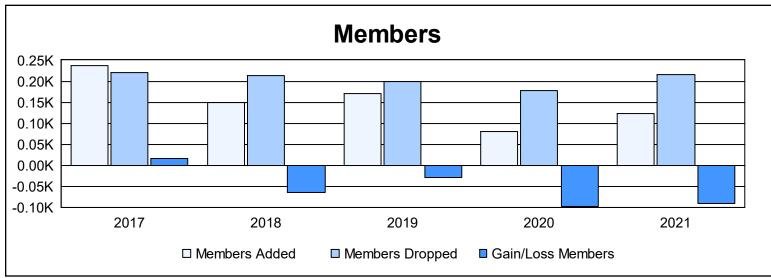
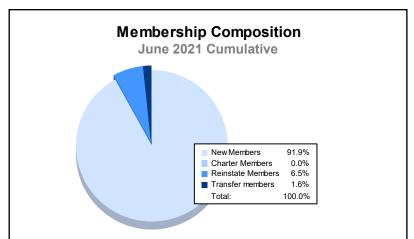
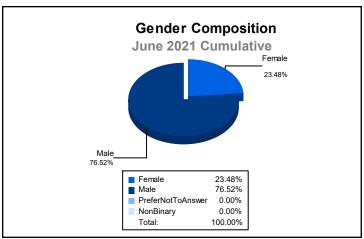
District 133 As of June 2021 Cumulative

Year	New Clubs	Dropped Clubs	Gain/ Loss Clubs	New Members	Charter Members	Reinstate Members	Transfer Members	Total Member Added	Total Members Dropped	Gain/ Loss Members
2016-2017	0	0	0	232	0	2	3	237	221	16
2017-2018	1	3	-2	123	22	3	2	150	214	-64
2018-2019	1	2	-1	143	23	2	2	170	198	-28
2019-2020	0	2	-2	74	0	4	1	79	177	-98
2020-2021	0	2	-2	114	0	8	2	124	215	-91
Average	0	2	-1	137	9	4	2	152	205	-53









MBR0065 Page 2 of 2 5/10/2022 2:55:37AM